## **Smart Funds**

# **Smart Cautious Fund (S GBP)**



#### 31 March 2024

## **Key information**

Launch date

07 January 2022

Fund size

£5.0M

**Identifiers** 

BNKGZ70 - SEDOL for the S GBP

Accumulation shares

#### **Ongoing Charges Figure (OCF)**

**0.29%** - this represents the ongoing costs to the fund and includes the AMC and other day-to-day costs of running the fund. It is included in all the performance shown in this factsheet.

#### Annual Management Charge (AMC)

**0.20%** - this is the amount the investment manager charges the fund it is included within the ongoing charges figure.

#### **Transaction costs**

**0.08%** - this is an estimation of the costs likely to be incurred when trading the assets of the fund, based on historic data. These costs are included in the performance figures but are not included in the OCF.

#### Annualised return

**2.4%** - this is the average return per year from the 07 January 2022 to 31 March 2024.

### Recommended minimum holding period

**5 years** - This Fund may not be appropriate for investors who plan to withdraw their money before the end of the recommended minimum holding period.

#### **Fund yield**

This share class does not distribute .

#### Ex Dividend dates

This share class does not distribute .

## Minimum Investment & Initial Charge

The prospectus states there is no initial charge for these share classes and the minimum investment amount is £1,000, however these are typically waived.

#### **Smart Funds**

The Smart funds combine active asset allocation decisions with low cost investments such as Exchange Traded Funds (ETFs) to deliver our best investment thinking in a cost-effective and tax efficient structure. With five different strategies, each fund is linked to our sophisticated risk profiling process to ensure investors have exposure to the optimal blend of available asset classes. Drawing on the expertise of our extensive internal research resource and overseen by a dedicated team of the firms most senior investment professionals, each fund is dynamically re-balanced to meet a range of clearly articulated inflation plus return targets.

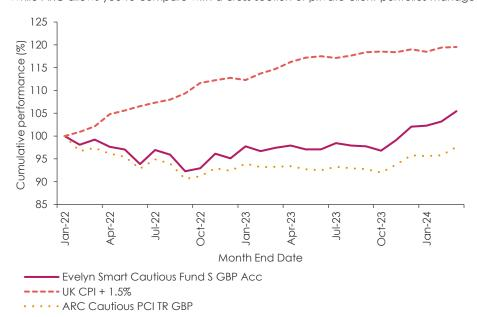
## Investment objectives of the fund

The fund's objective is to provide a moderate level of capital growth in real terms by investing primarily in exchange traded products and tracker funds to gain exposure to the investment market. It has a sizeable allocation to equities, but also has exposure to fixed income and may have exposure to other non-equity asset classes.

## Cumulative performance (%)

Cumulative performance can be useful as an indication as to what an investment has or would have achieved for you in real terms over a period and represents the funds overall long-term performance. The performance data is sourced from Morningstar and covers the period 07 January 2022 to 31 March 2024. It is the total return (return inclusive of interest, capital gains, dividends, and distributions), it does not include the impact of tax but does include the impact of the OCF.

The benchmarks used are for comparison only to help you understand the performance of your investment relative to the consumer price index (UK CPI) and in relation to ARC Sterling Cautious PCI. Comparing to CPI can show you how the fund performed versus inflation. While ARC allows you to compare with a cross section of private client portfolios managed



Past performance is not a guide to future performance. The value of an investment can go down as well as up and you may get back less than the amount invested.

## **Investment Team**







#### **Lead Fund Manager**

#### Dan Caps (left)

Dan has over 15 years' experience running passive and factor-based strategies. As well as co-managing the Smart range on Bestinvest, Dan runs the Evelyn Partners Index MPS range. Dan is a CFA Charterholder.

#### **Deputy Fund Managers**

#### lan Kenny (centre)

lan joined Evelyn Partners in 1997 and qualified as a Chartered Certified Accountant in 2001. Ian has been the lead manager of multiple Fixed Interest Funds and contributes fixed income guidance and specialism across the firm. Ian has a BSc in Human Geography and an MSc in International Business & Economic Development he is also Member of the CISI and is a CFA Charterholder.

## Jonathan Clatworthy (right)

Jonathan is a specialist in global investment, factor investing and building low-cost strategies. He is head of Passive Fund Research for Evelyn Partners, and cochair of the Collectives Investment Group.

## 12 months rolling performance (%)

The rolling performance below is from the month end shown to the 12 months preceding. This is an effective way to compare the most recent performance of the fund to other funds as all funds must show this data. All performance is sourced from Morningstar, it does not include the impact of tax but does include the impact of the OCF. Any dividends are assumed to be reinvested.

1 year to the end of:	Mar 24	Mar 23	Mar 22	Mar 21	Mar 20
Evelyn Smart Cautious Fund S GBP Acc	8.3	-1.8	N/A	N/A	N/A
UK CPI + 1.5%	4.2	11.7	8.6	2.2	3.0
ARC Sterling Cautious PCI	4.7	-4.3	1.6	11.3	-2.3

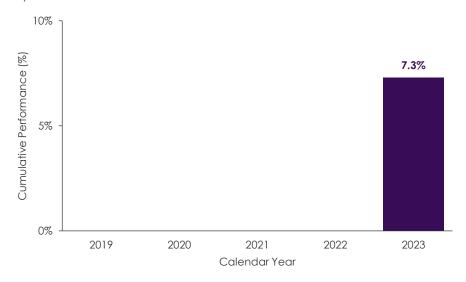
## Long-term performance (%)

The long-term performance table shows you the performance of the fund to date for a range of time periods starting at 6 months and increasing to 5 years. This table aims to inform you how investing in the fund for longer periods of time could impact the performance of your investment. All performance stated is cumulative and is sourced from Morningstar, it does not include the impact of tax but does include the impact of the OCF. Any dividends are assumed to be reinvested.

Holding Period:	6 Months	1 Year	2 Years	3 Years	5 Years
Evelyn Smart Cautious Fund S GBP Acc	7.9	8.3	6.3	N/A	N/A
UK CPI + 1.5%	1.0	4.2	16.4	26.4	33.2
ARC Sterling Cautious PCI	5.2	4.7	0.2	1.8	10.8

## Calendar year returns

This chart shows the fund's performance as the percentage loss or gain per calendar year over the last 1 years. If there is not a full year's performance the year is not shown on the chart. All performance is sourced from Morningstar, it does not include any tax but does include the OCF. Any dividends are assumed to be reinvested.



Past performance is not a guide to future performance. The value of an investment can go down as well as up and you may get back less than the amount invested.

## **About Evelyn Partners**

Evelyn Partners is an award-winning company, trusted to manage over £59.1 billion for our global clients.

Our focus is to preserve and grow the real value of our client assets after inflation and fees. With a heritage of more than 180 years and offices in 28 towns and cities across the UK, Republic of Ireland and Channel Islands, we believe our investors' personal wealth is our personal responsibility.

Assets under management figure is as at the 31 December 2023.

## Top ten holdings

Holding	Weight
US TREASURIES	20.2%
VANGUARD GLOBAL SHORT-TERM CORPORATE BOND INDEX FUND	14.7%
VANGUARD UK SHORT-TERM IG BD IDX FD	9.5%
LYXOR CORE UK EQUITY ALL CAP (DR) ETF	6.2%
XTRACKERS S&P 500 EQUAL WEIGHT ETF	5.5%
ISHARES S&P 500 SWAP ETF	5.4%
INVESCO PHYSICAL GOLD ETC	5.2%
ISHARES EDGE MSCI EM MINI VOL ETF	5%
VANGUARD GLOBAL STOCK INDEX FUND	4.1%
UK GILTS	4%

## Asset allocation & geographic equity allocation

The charts below show the asset class split within the fund (left) and the split of equities by geography (right). All holdings are as at the 31 March 2024 and rounded to nearest 0.1%. The different assets classes, geographical regions and industry sectors in which the fund invests each carry different levels of risk. While blending exposure allows for a carefully tailored risk profile you should be aware of these specific risks prior to investing. Further information on these risks can be found in the fund prospectus and supplement, a link to which can be found in the important information section. The underlying investments in this fund may be in a currency other than sterling, this may expose you to changing exchange rates.

## **Contact Information**

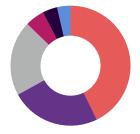
To find out more **please contact your financial adviser** for more information. If you do not have a financial adviser, call

020 7189 2400

If you are a financial adviser, call 020 7189 9918 or email IFAServices@evelyn.com

www.evelvn.com

#### **Asset Classes**



■ Equities 42.8%

■ Investment Grade Corp. Bonds 24.2%

■ International Sovereign Bonds 20.2%

■ Gold 5.2%

■ UK Gilts 4.0%

■ Cash 3.6%

## **Equity Geographies**



■ US Equity 38.0%

■UK Equity 20.6%

■ Global Emerging Equity 13.6%

■ Europe ex UK Equity 13.2%

Japan Equity 8.9%

■ Asia Pacific ex Japan Equity 5.7%

## Important Information

Please remember the value of an investment and income derived from it can go down as well as up and you may get back less than the amount invested. Past performance or any yields quoted should never be considered reliable indicators of future returns.

You may face a financial loss should the Fund or the depositary default on their obligations. There is no compensation or guarantee scheme in place which may offset all or any such loss. You are required to read the Key Investor Information Document (KIID) before making an investment. The KIID, prospectus and supplements for all funds are available free of charge at www.evelyn.com/services/funds/ or by calling 020 3131 6197. All data is as at 31 March 2024 and rounded to nearest 0.1. In difficult market conditions, the Fund may not be able to buy and sell investments at the best time or at a fair price. This could affect the Fund's performance, potentially reducing your returns. Furthermore, if a significant proportion of the Fund's investments suspend trading or defer trades placed the Fund may in turn be suspended or defer payments to investors.

The Evelyn Smart Cautious Fund is a sub-fund of the Evelyn Partners UCITS ICAV, an open-ended Irish collective asset management vehicle which is constituted as an umbrella fund with segregated liability between Funds and with variable capital and authorised under the European Communities (Undertaking for Collective Investment in Transferable Securities) Regulations, 2011 (as amended). Retail and clean share classes are available as accumulation shares. The Evelyn Partners UCITS ICAV is administered by Citibank Europe plc.

This document contains information believed to be reliable but no guarantee, warranty or representation, express or implied, is given as to their accuracy or completeness. This is neither an offer nor a solicitation to buy or sell any investment referred to in this document. Evelyn Partners Investment Management Services Limited documents may contain future statements which are based on our current opinions, expectations and projections. Evelyn Partners Investment Management Services Limited does not undertake any obligation to update or revise any future statements. Actual results could differ materially from those anticipated. Appropriate advice should be taken before entering into transactions. No responsibility can be accepted for any loss arising from action taken or refrained from based on this publication. In relation to this profile, Evelyn Partners Investment Management Services Limited is unable to assess or provide advice on the suitability of this profile for individual circumstances. No consideration has been given to the suitability of any investment profile for the particular needs of any recipient. Evelyn Partners Investment Management Services Limited will not be responsible to any other person for providing the protections afforded to retail investors or for advising on any investment, as a result of using this information.