# Evelyn Partners International Sustainable Cautious Portfolio USD



## 31 March 2024

**Capital at Risk.** The value of investments and the income from them can fall as well as rise and you may not receive back the original amount invested. Please read the important information overleaf.

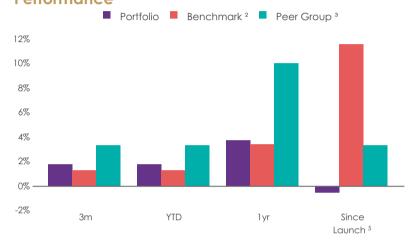
## Portfolio objective

Appropriate for an investor with a four-year time horizon or more, who seeks low volatility of returns, is comfortable having typically around 40% of their portfolio in equities. The projected annualised rate of return over the long term is US CPI +1.5%.

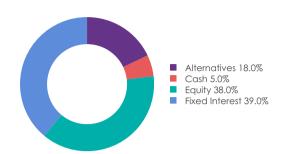
#### Risk

Investors should be able tolerate a loss of up to 12.5% of the value of their portfolio in any one year, based on the assumption of 95% probability.

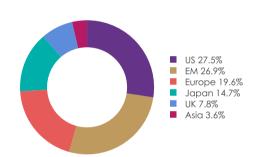
# Performance 1



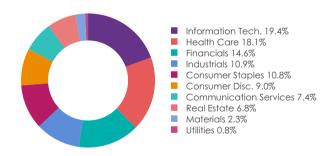
### Asset breakdown



## **Equity Geographic breakdown**



## **Equity Sector breakdown**



Figures may not add to 100% due to rounding.

	Cumulative (%)				Rolling 12m (%)	
	3m	YTD	lyr	Since launch ⁵	2023	2024
Portfolio	1.83	1.83	3.74	-0.49	-4.08	3.74
Benchmark <sup>2</sup>	1.28	1.28	3.44	11.59	7.88	3.44
Peer Group <sup>3</sup>	3.33	3.33	10.06	3.32	-6.12	10.06

Past performance is not a guide to future performance.

Absolute Return  JPM Global Macro Sustainable Fd Trojan Ethical Fund  Real Assets Schroder Global Cities Invesco Physical Gold ETC ATLAS Global Infrastructure  Cash USD Cash	lio %
JPM Global Macro Sustainable Fd Trojan Ethical Fund  Real Assets Schroder Global Cities Invesco Physical Gold ETC ATLAS Global Infrastructure  Cash USD Cash  Equity Asia Stewart Investors AP Sustainability Fund Emerging Markets	8.00
Trojan Ethical Fund  Real Assets Schroder Global Cities Invesco Physical Gold ETC ATLAS Global Infrastructure  Cash USD Cash  Equity Asia Stewart Investors AP Sustainability Fund  Emerging Markets	2.00
Real Assets Schroder Global Cities Invesco Physical Gold ETC ATLAS Global Infrastructure  Cash USD Cash  Equity Asia Stewart Investors AP Sustainability Fund Emerging Markets	6.00
Schroder Global Cities Invesco Physical Gold ETC ATLAS Global Infrastructure  Cash USD Cash  Equity Asia Stewart Investors AP Sustainability Fund  Emerging Markets	6.00
Invesco Physical Gold ETC ATLAS Global Infrastructure  Cash USD Cash  Equity Asia Stewart Investors AP Sustainability Fund  Emerging Markets	6.00
ATLAS Global Infrastructure  Cash  USD Cash  Equity  Asia  Stewart Investors AP Sustainability Fund  Emerging Markets	1.50
Cash USD Cash Equity Asia Stewart Investors AP Sustainability Fund Emerging Markets	3.00
USD Cash  Equity 3  Asia Stewart Investors AP Sustainability Fund  Emerging Markets	1.50
Equity Asia Stewart Investors AP Sustainability Fund Emerging Markets	5.00
Asia Stewart Investors AP Sustainability Fund Emerging Markets	5.00
Stewart Investors AP Sustainability Fund Emerging Markets	88.00
Emerging Markets	4.00
	4.00
Stewart Investors Global Emerging Markets Sustainable	2.00
	2.00
Europe	4.00
Stewart Investors European Sustainability Fund	4.00
	5.00
Schroder ISF Global Sustainable Value	4.50
Fundsmith Sustainable Equity Fund	3.50
BMO Responsible Global Equity	3.00
Impax Environmental Markets	2.00
Federate Hermes Sustainable	2.00
Japan	3.00
Xtrackers ESG MSCI Japan ETF	3.00
	0.00
LM ClearBridge US Equity Sustainable Leaders	5.00
Brown Advisory US Sustainable Growth	5.00
	39.00
	1.00
Vontobel TwentyFour Sustainable Bd	7.00
Wellington Global Impact Bond Hdg	4.00
Corporate / Strategic Bonds	2.00
iShares USD Ultrashort Bond UCITS ETF	2.00
	21.00
	1.00
Brown Advisory Glbl Sustainable TR	7.00 3.00
iShares USD Treasury Bond 7-10yr UCITS ETF Inflation Linked	<b>5.00</b>
Lyxor US TIPS (DR) ETF	5.00
Portfolio volatility - standard deviation (ann), since launch 5 8.7%	
Estimated yield (as at 31.03.24) <sup>4</sup> 0.47%	
Estimated underlying holdings charges (as at 31.12.23) 4 0.58%	

Evelvn Partners charae

#### Important notes:

Source Evelyn Partners / FactSet as at 31.03.24. Periods over one year are annualised. Performance data is, net of underlying fund charges and Evelyn Partners' 0.30% investment management charge prior to 01.04.23 but gross of Evelyn Partners' investment management charge thereafter.

<sup>2</sup> US +1.5%.

<sup>3</sup> ARC Balanced Asset PCI USD

<sup>4</sup> Underlying holdings charges represent the weighted average of historic costs, source Morningstar.

<sup>5</sup> Launch date 01.04.22.

#### Important information:

- The performance data shown herein is modelled and provided for information purposes only and may not be representative of any individual portfolio that follows this strategy.
- The value of investments and the income from them can fall as well as rise and you may not receive back the original amount invested.
- Past performance is not a guide to future performance.
- There can be no assurance that any portfolio will achieve its investment objective, the target return or any volatility target. Any target return or volatility target shown is neither guaranteed nor binding on the Manager.
- The asset allocation for the Evelyn Partners International offering is wholly constructed utilising non UK Situs Assets.

This document contains information from sources believed to be reliable but no guarantee, warranty or representation, express or implied, is given as to its accuracy or completeness. This is neither an offer nor a solicitation to buy or sell any investment referred to in this document. Evelyn Partners International Limited ("Evelyn Partners") documents may contain future statements which are based on our current opinions, expectations and projections. Evelyn Partners does not undertake any obligation to update or revise any future statements. Actual results could differ materially from those anticipated. Appropriate advice should be taken before entering into any transactions. No responsibility can be accepted for any loss arising from action taken or refrained from based on this publication. The officers, partners, directors and employees of Evelyn Partners, and affiliated companies and/or their officers, directors and employees may own or have positions in any investment mentioned herein or any investment related thereto and may trade in any such investment. Evelyn Partners International Limited is regulated by the Jersey Financial Services Commission.

0.3%